













RIIO-GD1 Annual Report Supplement 2015-16

#### RIIO-GD1 Supplement

This supplementary document summarises the performance of the gas distribution network companies (GDNs) in the third year of the RIIO-GD1 price control.

RIIO-GD1 uses the RIIO (Revenue = Incentives + Innovation + Outputs) price control model.

Under the RIIO framework, GDNs are encouraged to deliver their outputs in a cost-effective manner, using innovation and efficiency improvements to deliver savings compared to their spending allowances. GDNs are allowed to retain a part of any savings achieved, with the rest being passed on to consumers.

For more information on GDNs performance and expenditure refer to the 2015-16 RIIO-GD1
annual report.

# Industry

#### Customer



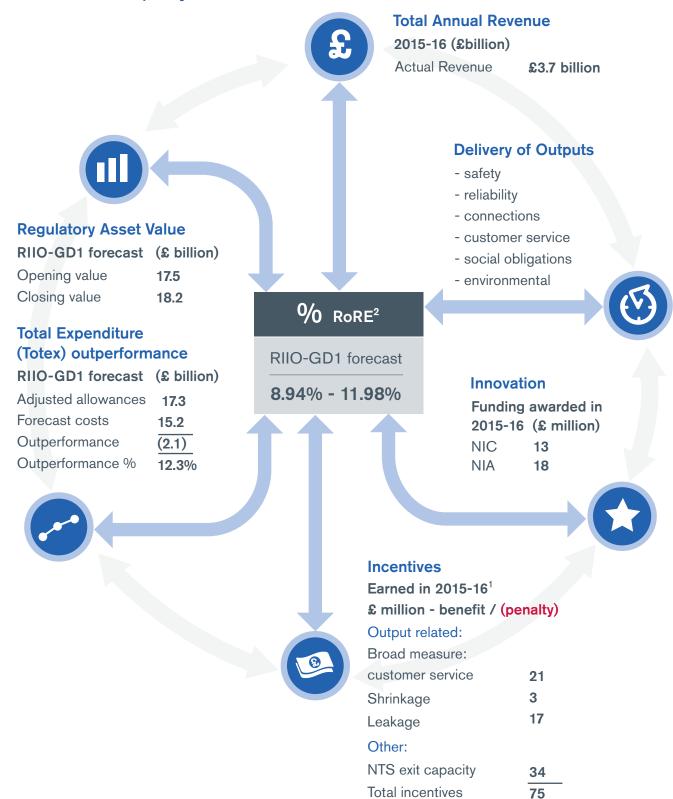
#### Key

Companies have successfully achieved an annual output or are on-target to meet the eight-year output commitment Some companies are at risk of failing the eight-year output commitment

Some companies have failed to achieve an annual output or we forecast that an eight-year output commitment will fail

Output under review

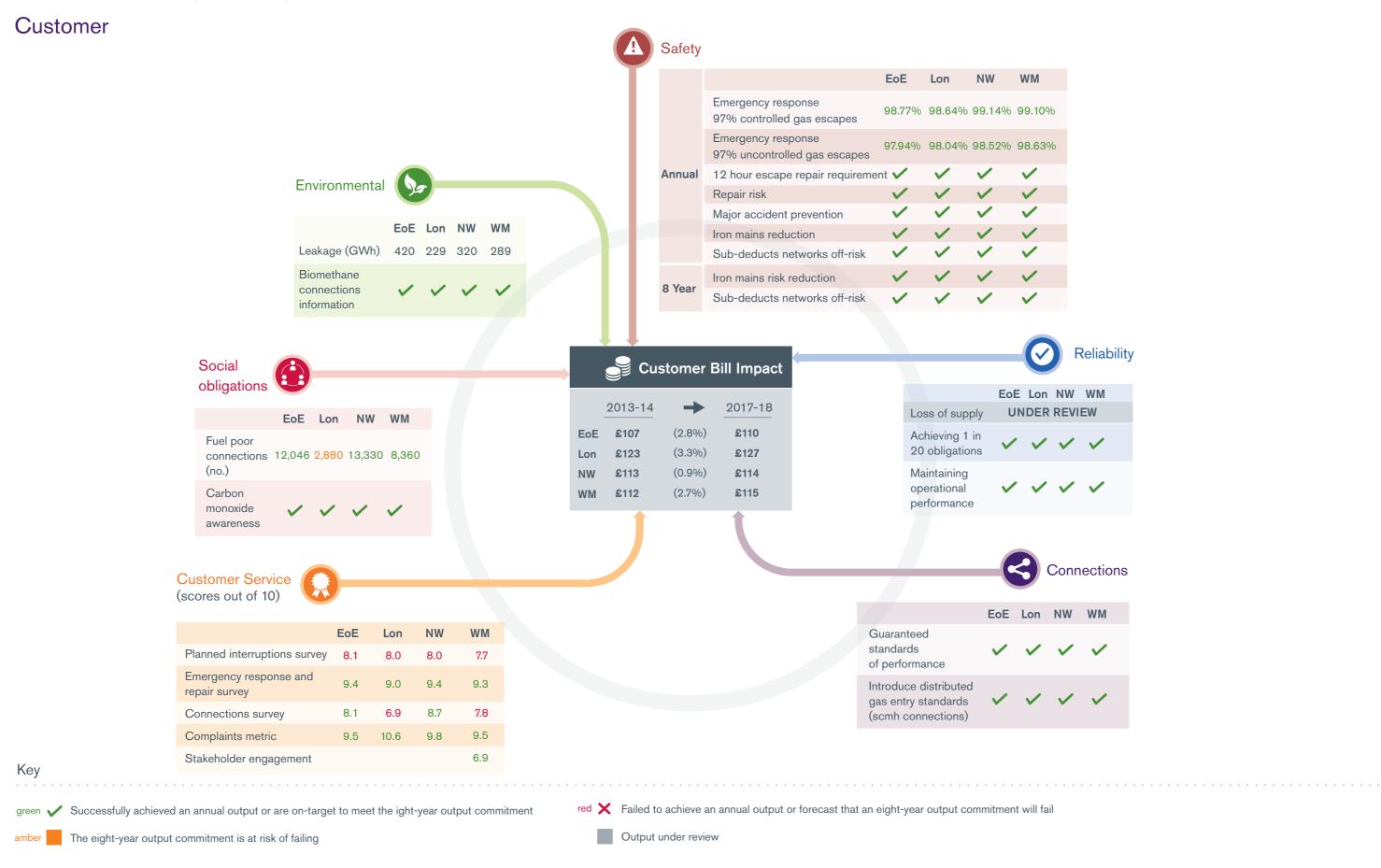
# Industry



<sup>&</sup>lt;sup>1</sup> earned in 2015-16 but due to the two year lag this will impact annual revenue in 2017-18

<sup>&</sup>lt;sup>2</sup> Return on Regulatory Equity

## National Grid Gas Distribution



5

# National Grid Gas Distribution



<sup>&</sup>lt;sup>1</sup> earned in 2015-16 but due to the two year lag this will impact annual revenue in 2017-18

7

8

# Northern Gas Ltd

#### Customer



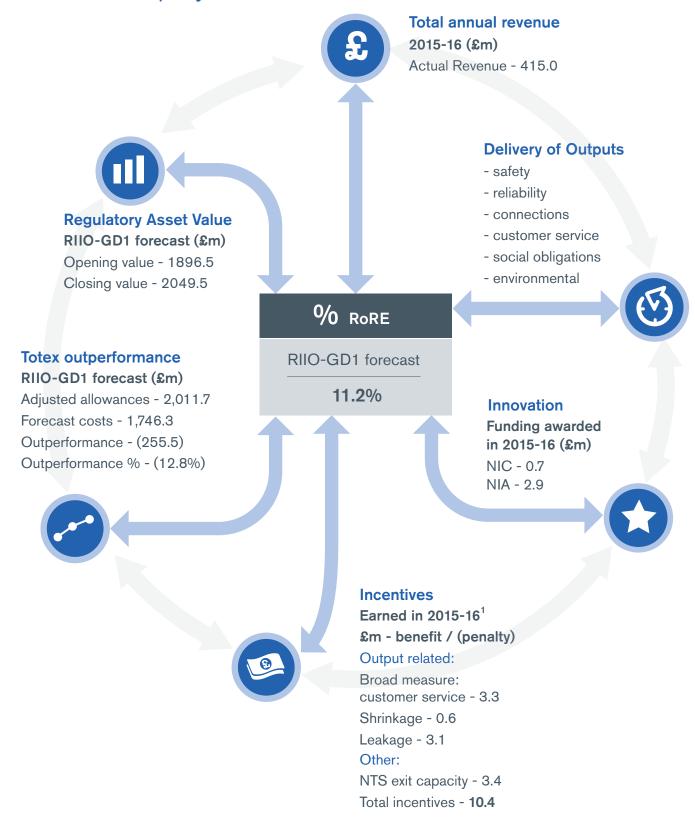
green 🗸 Successfully achieved an annual output or are on-target to meet the eight-year output commitment

The eight-year output commitment is at risk of failing

red X Failed to achieve an annual output or forecast that an eight-year output commitment will fail

Output under review

## Northern Gas Ltd



<sup>&</sup>lt;sup>1</sup> earned in 2015-16 but due to the 2 year lag this will impact annual revenue in 2017-18

# SGN

#### Customer



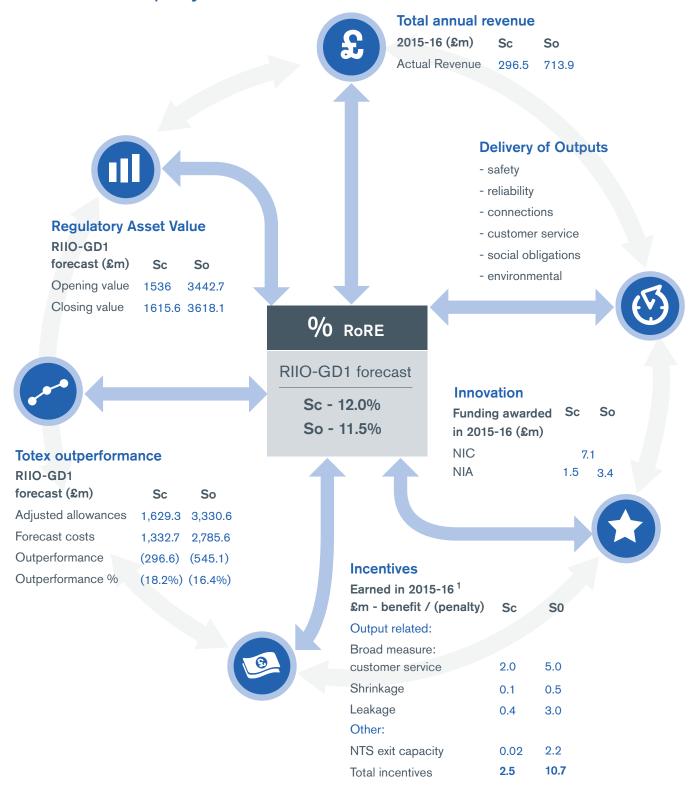
green 🗸 Successfully achieved an annual output or are on-target to meet the eight-year output commitment

The eight-year output commitment is at risk of failing

red X Failed to achieve an annual output or forecast that an eight-year output commitment will fail

Output under review

# SGN



<sup>1</sup> earned in 2015-16 but due to the 2 year lag this will impact annual revenue in 2017-18

### Wales and West Utilities

The eight-year output commitment is at risk of failing

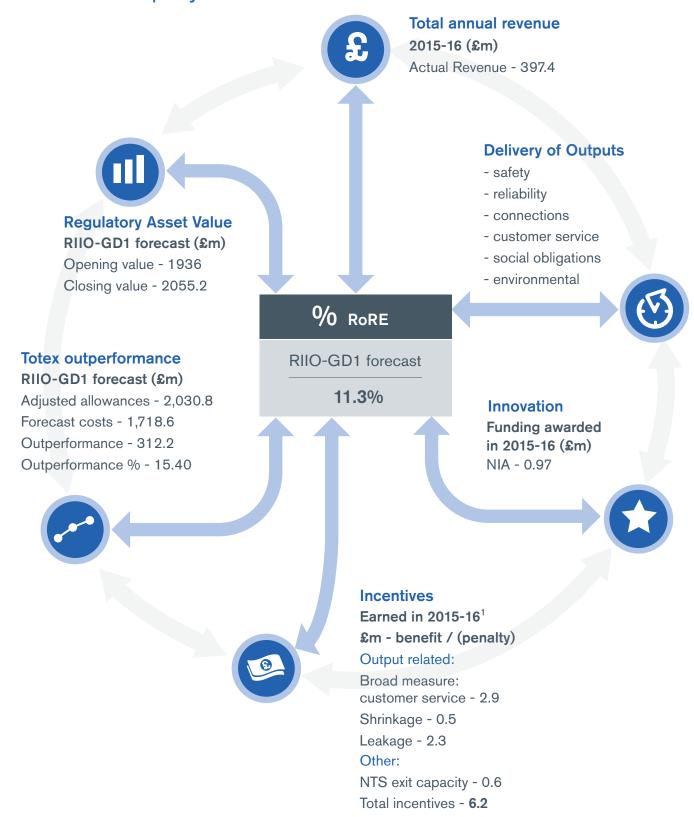
Output under review

red X Failed to achieve an annual output or forecast that an eight-year output commitment will fail

#### Customer



## Wales and West Utilities



<sup>&</sup>lt;sup>1</sup> earned in 2015-16 but due to the 2 year lag this will impact annual revenue in 2017-18

# Outputs

### Annual output commitment

Primary output	Deliverable	Incentive	Unit	EoE	Lon	NW	WM	NGN	Sc	So	wwu
Connections	Guaranteed standards performance	n/a		<b>/</b>							
Environmental	Shrinkage	$\leftrightarrow$	GWh	<b>/</b>	<b>/</b>	<b>/</b>	<b>/</b>	<b>/</b>	~	<b>/</b>	<b>✓</b>
Safety (emergency reponse)	97% controlled gas escapes	n/a	%	98.77	98.64	99.14	99.10	99.96	99.61	99.20	99.60
	97% uncontrolled gas escaped	n/a	%	97.94	98.04	98.52	98.63	99.76	98.65	98.27	98.59
Safety (management of repairs)	GS(M)R 12 hour escape repair equipment	n/a		<b>/</b>	<b>/</b>	<b>/</b>	<b>/</b>	<b>/</b>	~	<b>/</b>	<b>/</b>
	Management of repairs (Repair risk)	n/a		<b>/</b>	<b>~</b>						
Safety (major accident hazard prevention)	GS(M)R Safety case acceptance by HSE	n/a		<b>/</b>	~	<b>/</b>	/	<b>/</b>	<b>/</b>	<b>/</b>	~
	COMAH safety report reviewed by HSE	n/a		<b>/</b>	<b>~</b>	<b>/</b>	/	~	<b>~</b>	<b>/</b>	~
Customer service	Planned interruptions survey	<b>*</b>	1	8.07	7.96	7.97	7.73	8.86	8.88	8.65	8.72
	Emergency response and repair survey	<b>↔</b>	scores out of 10	9.38	9.03	9.26	9.2	9.4	9.3	9.2	9.4
	Connections survey	$\leftrightarrow$		8.13	6.88	7.83	7.9	9.0	8.4	8.3	9.0
	Stakeholder engagement	<b>+</b>	<b>+</b>	6.9	6.9	6.9	6.9	6.8	5.75	5.75	6.05
	Complaints metric	<b>†</b>		9.46	10.59	10.1	9.9	2.7	8.8	9.6	6.9

#### Key

green 🗸 Successfully achieved an annual output or are on-target to meet the eight-year output commitment

red X Failed to achieve an annual output or are forecasting to fail their eight-year output commitment

♠ Incentive benefit only

Incentive penalty only

← incentive benefit and penalty

# Outputs

### RIIO-GD1 eight year output commitment

Primary output	Deliverable	Incentive	e Unit	EoE	Lon	NW	WM	NGN	Sc	So	wwu	
Connections	Introduce distributed gas entry standards	n/a	scmh conne- ctions	~	<b>/</b>	<b>/</b>	~	<b>/</b>	~	~	<b>/</b>	
Social obligation	Fuel poor connections <sup>2</sup>	n/a	number	12,046	2,880	13,330	8,360	14,577	17,143	10,393	12,590	
	Carbon monoxide awareness	n/a		<b>/</b>	<b>✓</b>	<b>/</b>	<b>/</b>	<b>/</b>	<b>✓</b>	<b>/</b>	<b>/</b>	
Environmental	Shrinkage (leakage)	$\leftrightarrow$	GWh	420	229	320	276	360	196	526	363	
	Provide biomethane connections information	n/a		<b>~</b>	<b>/</b>	<b>/</b>	<b>/</b>	<b>/</b>	<b>~</b>	<b>/</b>	<b>/</b>	
Reliability (loss of supply)	Duration of planned supply interruptions	n/a										
	Duration of unplanned supply interruptions	n/a		This area is under review - refer								
	Number of planned supply interruptions	n/a		to chapter 3 Outputs, 'Reliability'								
	Number of unplanned supply interruptions	n/a										
Reliability (network capacity)	Achieving 1 in 20 obligation <sup>3</sup>	$\leftrightarrow$		<b>✓</b>	<b>✓</b>	<b>/</b>	<b>/</b>	<b>/</b>	<b>/</b>	<b>/</b>	~	
Reliability (network reliability)	Maintaining operational performance	n/a		<b>✓</b>	<b>✓</b>	<b>/</b>	<b>/</b>	<b>/</b>	<b>/</b>	<b>/</b>	~	
Safety (mains replacement)	Iron mains risk reduction (based on MPRS)	n/a		<b>~</b>	<b>✓</b>	<b>/</b>	<b>/</b>	<b>/</b>	<b>✓</b>	<b>/</b>	<b>/</b>	
	Sub-deducts networks off-risk	n/a		<b>~</b>	<b>/</b>	<b>/</b>	<b>/</b>	<b>/</b>	<b>/</b>	<b>/</b>	<b>✓</b>	

#### Key

green 🗸 Successfully achieved an annual output or are on-target to meet the eight-year output commitment

At risk of failing the eight-year output commitment

Output under review

← Incentive benefit and penalty