

# **Ofgem Information Improvements:** Implementation Guidelines

Version 3.0 | October 2012

# Contents

Version control	1
General observations	2
Summary Box on bills	3
General guidance	3
Single fuel Summary Box on bill – measurements and type sizes	4
Dual fuel Summary Box on bill – measurements and type sizes	5
Tariff Information Label	6
Single fuel Tariff Information Label, Standard Tariff – indicative measurements and type sizes	6
Single fuel Tariff Information Label, Economy 7 Tariff - indicative measurements and type sizes	7
Dual fuel Tariff Information Label, Standard Tariff – indicative measurements	8
Price Increase Notification letter	9
Dual fuel, Standard Tariff – prescribed tables, measurements and type sizes	9
Dual fuel, Economy 7 Tariff – prescribed tables, measurements and type sizes	10
Single fuel, Standard Tariff – prescribed tables, measurements and type sizes	11
Single fuel, Economy 7 Tariff – prescribed tables, measurements and type sizes	12
Annual Statement	13
Full colour version, page 1 – measurements	13
Full colour version, page 1 – type sizes	14
Full colour version, 'Graph' and 'Compare' modules, page $1$ – measurements and type sizes	15
Full colour version, page 2 – measurements	16

Black and white version, Economy 7 Tariff, page 1 – tint values	18
Black and white version, Economy 7 Tariff, page 2 – tint values	19

# Version control

VERSION NUMBER	CREATED BY	DATE	DESCRIPTION
1.0	Andrew Boag	29 October 2012	
2.0	David Brown	30 October 2012	
3.0	David Brown	31 October 2012	

#### WWW.BOAGMCCANN.COM | +44 [0]20 7851 8655 | 79 WARDOUR STREET, LONDON W1D 6QB

#### ABOUT THIS SPECIFICATION

This specification is based upon the design and development executed by BoagMcCann on behalf of Ofgem.

### LAYOUT

All positional measurements are in millimetres.

Positional information is specified by the distance of a given element from the top or left edge of the page, or by the relative distance between two elements following a fixed position:

All vertical layout measurements for type are measured to the baseline of the line of type. All measurements for horizontal rules are measured to the bottom edge of the rule.

When a dimension is not specified on the layouts, it is for one of two reasons:

- 1. because that dimension is defined by the baseline to baseline distance of the relevant typographic specification, or
- 2. because it is part of a standard or recurring style component that has already been specified.

#### **TYPOGRAPHY**

Where a type size is not indicated on a layout it is because it is part of a standard or recurring style component that has already been specified.

#### Fonts

Fonts to be used are not prescribed, and are determined by supplier's brand guidelines

#### Font sizes

Size of fonts depends on the brand fonts used – and is relative. The smallest text requires a minimum x-height of 1.7mm. (The examples in this specification are set in 9 point Arial.)

#### Spacing

Inter-line spacing is 120% of font size.

#### **BOAGMCCANN** | Ofgem Information Improvements: Implementation Guidelines | Version 3.0, October 2012

Page 2

Commercial in confidence

Aidan McCann (aidan@boagmccann.com)

#### ABOUT SUMMARY BOXES ON BILLS

The Summary Box on bills is made of 2 separate modules:

- 1. 'Paying more than you need to?' module this appears on page 1 of the customer bill
- 2. 'About your tariff' module this appears on page 2 of the bill

All **wording** in both modules is prescribed (except for variable text entries like customer specific data, tariff names, fuel type, prices, etc.).

Box content and positional information of elements within the box boundaries are prescribed, as indicated in this specification.

The visual style of boxes and the title blocks, are **not** prescribed – these can be varied according to the supplier's brand requirements.

#### **POSITIONING AND SIZE**

Summary Boxes on bills are positioned in the right-hand third of each page as illustrated below. Minimum widths and all positional information is shown on the following pages.


Note: the actual box depth will vary depending on length of variable entries (tariff names, fonts used, single or dual fuel, etc.).

Summary Boxes on bills must not be obscured by background images, tints or colours.

# Single fuel customer bill example: 'Paying more than you need to?' module (page 1 of bill)

# Single fuel customer bill example: 'About your tariff' module

(page 2 of bill)





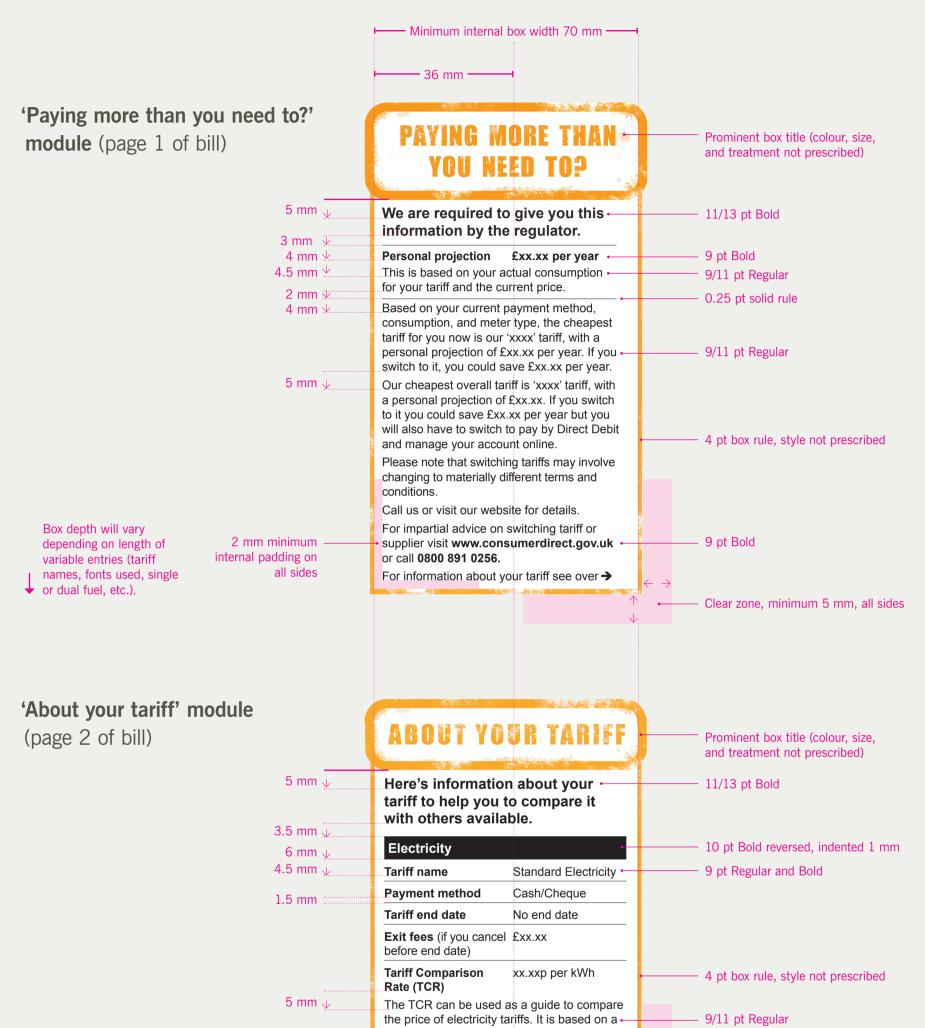


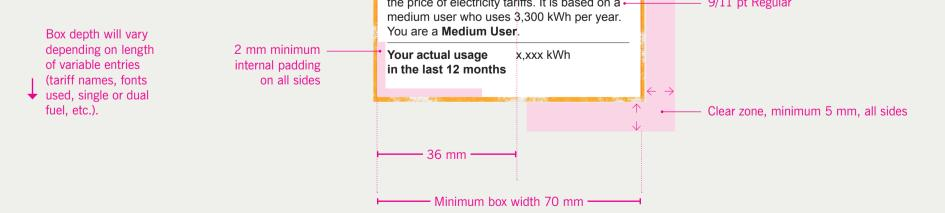
#### **BOAGMCCANN** Ofgem Information Improvements: Implementation Guidelines Version 3.0, October 2012

Page 3

*Commercial in confidence* Aidan McCann (aidan@boagmccann.com)

# MEASUREMENTS AND TYPE SIZES





#### **BOAGMCCANN** Ofgem Information Improvements: Implementation Guidelines Version 3.0, October 2012

Page 4

Commercial in confidence

Aidan McCann (aidan@boagmccann.com)

# MEASUREMENTS AND TYPE SIZES

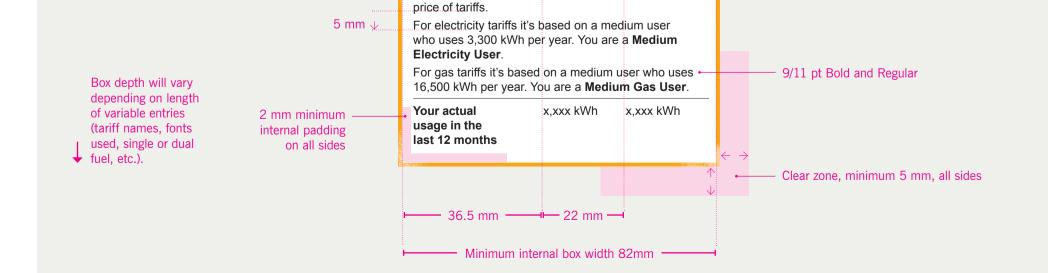
'Paying more than you need to?' module (page 1 of bill) PAYING MORE THAN YOU NEED TO? Prominent box title (colour, size, and treatment not prescribed) 4 mm 🗸 We are required to give you this information by 9/11 pt Bold the regulator. 2 mm 🖄 4 mm 🖳 Personal projection Electricity Gas £xx.xx £xx.xx 9/11 pt Bold 5 mm 🗸 Your personal projections are per year, they are based on your actual consumption on your current tariffs, at the current prices. 2 mm 🐇 0.25 pt solid rule Cheapest similar tariffs - based on your current payment method, consumption, and meter type: 5 mm  $\downarrow$ • Electricity: 'xxxx' tariff, with a personal projection of £xx.xx per year. If you switch to it, you could save £xx.xx per year. 4.5 mm  $\downarrow$  Gas: 'xxxx' tariff, with a personal projection of £xx.xx per year. If you switch to it, you could save £xx.xx per year. 5 mm 🗸 **Cheapest overall tariffs** – based on switching to pay 9/11 pt Bold and Regular by Direct Debit and managing your account online: · Electricity: 'xxxx' tariff, with a personal projection of £xx.xx per year. If you switch to it you could save 4 pt box rule, style not prescribed £xx.xx per year. • Gas: 'Xxxx' tariff, with a personal projection of £xx.xx per year. If you switch to it you could save £xx.xx per year.  $5 \text{ mm} \downarrow$ Please note that switching tariffs may involve changing to materially different terms and conditions. Box depth will vary Call us or visit our website for details. depending on length 2 mm minimum For impartial advice on switching tariff or supplier visit of variable entries internal padding www.consumerdirect.gov.uk or call 0800 891 0256. (tariff names, fonts on all sides used, single or dual For information about your tariffs see over ->  $\rightarrow$ fuel, etc.). Clear zone, minimum 5 mm, all sides 'About your tariff' module Prominent box title (colour, size, **ABOUT YOUR TARIFFS** and treatment not prescribed) (page 2 of bill) 5 mm Here's information about your tariffs to help you 9/11 pt Bold to compare them with others available. 3 mm 🐺 Electricity Gas 5 mm 🐙 4.5 mm 🐙 Tariff name Standard Standard Electricity Gas 0.25 pt solid rule 4.5 mm 1.5 mm **Payment method** Cash/Cheque Cash/Cheque Tariff end date No end date No end date Exit fees £xx.xx £xx.xx

Minimum internal box width 82mm

– 22 mm –

36.5 mm -

- 4 pt box rule, style not prescribed



хх.ххр

The TCR can be used as a guide to compare the

per kWh

xx.xxp per kWh

**BOAGMCCANN** Ofgem Information Improvements: Implementation Guidelines Version 3.0, October 2012

(if.you.cancel before the end date) Tariff Comparison

Rate (TCR)

Page 5

Commercial in confidence

Aidan McCann (aidan@boagmccann.com)

BoagMcCann. Registered in England and Wales 4635352. Registered office 38 Oxford Street, Woodstock, OX20 1TT

4 mm  $\downarrow$ 

4.5 mm 🗸

# Single fuel Tariff Information Label, Standard Tariff

## INDICATIVE MEASUREMENTS AND TYPE SIZES

Measurements and type sizes are indicative only and will vary depending on application of the Tariff Information Label

	38 mm	➡ 17 mm -	∎ 20.5 mm	🕂 15 mm -		
	Tariff info	rmat	ion	•	22 pt Bold	
6 mm ↓ _ 4 mm ↓	About this electricity	tariff 🛏			10 pt Bold, reversed out of 100% black,	
1.5 mm 4 mm ↓	Supplier	YourPower			1 mm left indent	
1.5 mm 4 mm ↓	Tariff name		- ixed Renewabl	•	———— 0.25 pt solid rule	
4 11111 *	Tariff type	Green, Fixed				
	Payment method	Direct Debit				
	Unit rate	14.01p per k	-			
8 pt Bold	•Standing charge	17.41p per c				
o pr bold	Tariff ends on	18 February	-			
	Price guaranteed until	18 February				
	Exit fees (if you cancel this tariff before the end date)	£50.00	2011			
0.6 pt Bold ———	<ul> <li>Discounts and additional charges</li> </ul>	No discounts	5			
	Additional products or services included	Loyalty point	ts			
5 mm 🖟					C:0 M:0 Y:0 K:20	
4 mm ↓ 1.5 mm	Estimated electricity cost	for typical ho	ouseholds on t	this tariff	8 pt Bold, 1 mm left indent	
6 mm 4 3 mm 4		i Low user	iii Medium user	r High user	Icons shown are indicative only, style and size not specified. Centred horizontally within table cell.	
1.5 mm 4 mm ↓ 1.5 mm	Assumed annual consumption	1,650 kWh	3,300 kWh	4,600 kWh	———— 8 pt Bold	
	Estimated annual cost	£294.71	£525.88	£708.01		
	Estimated monthly cost	£24.56	£43.82	£59.00		
1.5 mm	Tariff Comparison Rate (TCR)	17.86p per kWh	15.94p per kWh	15.39p per kWh	8/9.6 pt Regular 1 pt solid rule	
5.5 mm 🐙	Estimated costs include VAT	and are base	d on current pri	ices for the tariff show		
7 mm						
7 mm ↓						
8.5 mm 🐙	Frequently as	ked que	estions ·	•		— 14 pt Bold
7.5 mm ↓	<ul> <li>What is a kWh?</li> </ul>					
4.5 mm ↓		/att-hour – the	e unit used to m	leasure energy use. 1	kWh will power a 40 watt light bulb for 25 hours.	— 1 pt solid b
						10 st Dald
4.5 mm ↓	What is the Tarif		•	,	fs by taking account of the unit rate and standing charge.	<ul><li>— 10 pt Bold</li><li>— 8 pt Regula</li></ul>
	It is an average across				is by taking account of the unit rate and standing charge.	— o pi Regula
	<ul> <li>How is a low, me</li> </ul>	dium or bi	iah usar daf	fined?		
			-		mined by the Regulator, and is the same for all suppliers.	
0.5					$\leftrightarrow \rightarrow$	
8.5 mm 🗸						
						— Clear zone,



#### **BOAGMCCANN** Ofgem Information Improvements: Implementation Guidelines Version 3.0, October 2012

Page 6

Commercial in confidence

Aidan McCann (aidan@boagmccann.com)

# Single fuel Tariff Information Label – Economy 7 Tariff

## INDICATIVE MEASUREMENTS AND TYPE SIZES

Measurements and type sizes are indicative only and will vary depending on application of the Tariff Information Label

	۰ 38 mm	+ 17 mm	-⊫ 20.5 mm -	+ 15 mm +		
	Tariff info	rmati	ion	•	22 pt Bold	
6 mm ↓ 4 mm ↓	About this electricity	tariff 🔶			10 pt Bold, reversed out of 100% black,	
1.5 mm ↓	Supplier	YourPower			1 mm left indent	
1.5 mm 4 mm ↓	Tariff name	YourPower F	- ixed Renewable	es	0.25 pt solid rule	
	Tariff type	Economy 7 I			8 pt Regular	
	Payment method	Direct Debit				
	Unit rate – Day	10.00p per k	-			
pt Bold ———	Unit rate – Night	10.90p per k				
pa bond	Standing charge	27.4p per da				
	Tariff ends on	18 February	-			
	Price guaranteed until	18 February				
pt Bold ———	Exit fees (if you cancel this tariff before the end date)	£50.00				
	Discounts and additional charges	No discounts	3			
	Additional products	Loyalty point	ts			
5 mm 🐙					C:0 M:0 Y:0 K:20	
4 mm 🖟	Estimated electricity cost	for typical ho	ouseholds on th	nis tariff 🔶	8 pt Bold, 1 mm left indent	
6 mm ↓ 3 mm ↓		i Low user	<b>iii</b> Medium user	<b>iiiiii ⊷</b> High user⊷	Icons shown are indicative only, style and size not specified. Centred horizontally within table cell.	
1.5 mm 4 mm ¥	Assumed annual consumption	3,300 kWh	6,600 kWh	9,900 kWh	8 pt Bold	
	Estimated annual cost	£446.00	£793.00	£1,139.00		
	Estimated monthly cost	£37.17	£66.08	£94.92		
	Tariff Comparison	13.51p	12.02p	11.51p •	8/9.6 pt Regular	
1.5 mm	Rate (TCR)	per kWh	per kWh	per kWh	1 pt solid rule	
5.5 mm 🐙	Estimated costs include VAT These figures assume that 5	and are base 5% of electric	d on current pric ity is used during	es for the tarif the night.	hown above. 8/9.6 pt Italic	
7 mm 🐙					1	
8.5 mm 🐙	Frequently as	ked que	estions -			
7.5 mm 🐙	• What is a kWh?					
4.5 mm 🐙		att-hour – the	unit used to me	asure energy	e. 1 kWh will power a 40 watt light bulb for 25 hours.	
4.5 mm	What is the Tarif	Comparia	on Pata /TC	<u>۱</u>		
4.5 mm <sub>∳∕</sub>		that allows yo	ou to compare yo		tariffs by taking account of the unit rate and standing charge.	
	<ul> <li>How is a low, me</li> </ul>	dium or hi	ah user defi	ined?		
			•		etermined by the Regulator, and is the same for all suppliers.	



#### **BOAGMCCANN** | Ofgem Information Improvements: Implementation Guidelines | Version 3.0, October 2012

Page 7

Commercial in confidence

Aidan McCann (aidan@boagmccann.com)

# Dual fuel Tariff Information Label – Standard Tariff

#### INDICATIVE MEASUREMENTS

Measurements and type sizes are indicative only and will vary depending on application of the Tariff Information Label. Specification for the dual fuel Tariff Information Label is as per the single fuel Tariff Information Label, apart from measurements shown here. This is a suggested format for how the Tariff Information Label may be presented for a dual fuel customer.

5 mm

 $\rightarrow$ 

# **Tariff information**

About this electricity	<sup>v</sup> tariff
Supplier	YourPower
Tariff name	YourPower Fixed Renewables
Tariff type	Green, Fixed price
Payment method	Direct Debit
Unit rate	14.01p per kWh
Standing charge	17.41p per day
Tariff ends on	18 February 2011
Price guaranteed until	18 February 2011
<b>Exit fees</b> (if you cancel this tariff before the end date)	£50.00
Discounts and additional charges	No discounts
Additional products or services included	Loyalty points

Supplier	YourPower
Tariff name	YourPower Fixed Renewables
Tariff type	Green, Fixed price
Payment method	Direct Debit
Unit rate	4.26p per kWh
Standing charge	19.72p per day
Tariff ends on	18 February 2011
Price guaranteed until	18 February 2011
Exit fees (if you cancel this tariff before the end date)	£50.00
Discounts and additional charges	No discounts
Additional products or services included	Loyalty points

Estimated electricity cost for typical households on this tariff

	i Low user	🗰 Medium user	High user
Assumed annual consumption	1,650 kWh	3,300 kWh	4,600 kWh
Estimated annual cost	£294.71	£525.88	£708.01
Estimated monthly cost	£24.56	£43.82	£59.00
Tariff Comparison Rate (TCR)	17.86p per kWh	15.94p per kWh	15.39p per kWh

Estimated gas cost for typical households on this tariff								
	l Low user	<b>iii</b> Medium user	High user					
Assumed annual consumption	11,000 kWh	16,500 kWh	23,000 kWh					
Estimated annual cost	£540.58	£774.88	£1051.78					
Estimated monthly cost	£45.05	£64.57	£87.65					
Tariff Comparison Rate (TCR)	4.91p per kWh	4.70p per kWh	4.57p per kWh					

Estimated costs include VAT and are based on current prices for the tariff shown above.

#### **Frequently asked questions**

#### What is a kWh?

A kWh stands for kilowatt-hour - the unit used to measure energy use. 1 kWh will power a 40 watt light bulb for 25 hours.

• What is the Tariff Comparison Rate (TCR)?

TCR is a rate per kWh that allows you to compare your tariff to other tariffs by taking account of the unit rate and standing charge. It is an average across Great Britain for this tariff.

#### • How is a low, medium or high user defined?

The assumed annual consumption of a low, medium or high user is determined by the Regulator, and is the same for all suppliers.

#### **BOAGMCCANN** | Ofgem Information Improvements: Implementation Guidelines | Version 3.0, October 2012


Page 8

Commercial in confidence

Aidan McCann (aidan@boagmccann.com)

# Dual fuel Price Increase Notification letter – Standard Tariff

# PRESCRIBED TABLES, MEASUREMENTS AND TYPE SIZES



#### All text in both tables is 9/11 pt, Bold and Regular except where specified otherwise.

Price change tal	ble	Tabs at	20 mm	41.5 mm	61 mm 9	92 mm 109 m	nm 124.5 mm	156 mr	n
_			2 mm						
	3 mm 4.5 mm 2 mm				Current prices until	30 Nov 2011 🛛 🕅	New prices after 01	Dec 2011	— 0.5 pt solid ru
	4 mm 1.5 mm	Electricity	Standing c	harge (per day)		x.xxp		x.xxp	- 0.5 pt solid rt - 0.25 pt solid i
	3.5 mm ↓		Unit rate (p	er kWh)		x.xxp		x.xxp	— 0.25 pt solid — 0.5 pt solid rt
		Gas	Standing c	harge (per day)		x.xxp		x.xxp	— 0.25 pt solid ft
			Unit rate (p	er kWh)		x.xxp		x.xxp	— 0.25 pt solid — 0.5 pt solid ri
	4.5 mm 🖖	All charges ex	clude 5% VAT	, which will be adde	ed to your total bill.•				— 8 pt Italic
					157 mm —				
Personal				2 mm					
projection table	 10 mm 🗸				Current prices unti 30 Nov 2011			ncrease in projection	C:0 M:0 Y:0
	4 mm 🗼	Your perso		Electricity	£xxx.xx	£	xxx.xx	£xxx.xx	K:20
		projection f	or the year	Gas	£xxx.xx	ć £	xxx.xx	£xxx.xx	
		Your personal	projection inc	ludes 'xxxx' discour	nt and VAT but does not inc	clude 'xxxx'.			
		Clear zone,	minimum 3 i	mm, all sides				1 mm	I

#### **BOAGMCCANN** | Ofgem Information Improvements: Implementation Guidelines | Version 3.0, October 2012


Page 9

Commercial in confidence

Aidan McCann (aidan@boagmccann.com)

# Dual fuel Price Increase Notification letter – Economy 7 Tariff

## PRESCRIBED TABLES, MEASUREMENTS AND TYPE SIZES



#### All text in both tables is 9/11 pt, Bold and Regular except where specified otherwise.

Price change table	Tabs at	20 mm 41.5 mm 2 mm	61 mm	92 mm 109 n	ım 124.5 mm 1	56 mm
4.5 mm 2 mm			Current prices u	ntil 30 Nov 2011	New prices after 01 Dec 201	1 0.5 pt collid rule
4 mm ¥ 1.5 mm	Electricity	Standing charge (per day	)	x.xxp	x.xx	<ul> <li>0.5 pt solid rule</li> <li>0.25 pt solid rule</li> </ul>
3.5 mm		Unit rate – Day (per kWh)		x.xxp	X.XX	
		Unit rate – Night (per kWh	1)	x.xxp	X.XX	p → 0.5 pt solid rule
	Gas	Standing charge (per day	)	x.xxp	X.XX	
		Unit rate (per kWh)		x.xxp	X.XX	p → 0.5 pt solid rule
4.5 mm 🖳	All charges e	xclude 5% VAT, which will be ac	lded to your total bill.•—			8 pt Italic
Personal		2 mm	157 mm ·			1

### projection table

 10 mm 🗸			Current prices until 30 Nov 2011	New prices after 01 Dec 2011	Increase in personal projection	C:C M:C Y:O
4 mm 🗼	Your personal	Electricity	£xxx.xx	£xxx.xx	£xxx.xx	
	projection for the year	Gas	£xxx.xx	£xxx.xx	£xxx.xx	
	Your personal projection inclu	des 'xxxx' discoun	t and VAT but does not incluc	le 'xxxx'.		
	Clear zone, minimum 3 m	m all sides			1	mm

#### **BOAGMCCANN** | Ofgem Information Improvements: Implementation Guidelines | Version 3.0, October 2012


Page 10

Commercial in confidence

Aidan McCann (aidan@boagmccann.com)

# Single fuel Price Increase Notification letter – Standard Tariff

## PRESCRIBED TABLES, MEASUREMENTS AND TYPE SIZES



#### All text in both tables is 9/11 pt, Bold and Regular except where specified otherwise.

Price change ta	ble	Tabs at	20 mm	61 mm	92 mm 109 mm 12	24.5 mm 156	5 mm
	3 mm 😾 4.5 mm 🚽 2 mm 🐇			Current prices unti	l 30 Nov 2011 New pri	ices after 01 Dec 2011	• 0.5 pt solid rule
	4 mm ↓ 1.5 mm ↓ 3.5 mm ↓	Electricity	<ul> <li>Standing charge (per day)</li> </ul>		x.xxp	х.ххр	• 0.25 pt solid rule
	3.5 mm 🐇		Unit rate (per kWh)	х.ххр	x.xxp	• 0.5 pt solid rule	
Personal projection table	4.5 mm ⊻	All charges	All charges exclude 5% VAT, which will be added to your t				—— 8 pt Italic
	10 mm 🕠			Current prices un 30 Nov 201		Increase in personal projection	C:0
	4 mm 🗼	Your pers	onal projection for the year	£xxx.x	x £xxx.xx	£xxx.xx	M:0
		Ī	nal projection includes 'xxxx' discou e, minimum 3 mm, all sides	int and VAT but does not i	nclude 'xxxx'.	1	Y:0 K:20 mm

#### **BOAGMCCANN** | Ofgem Information Improvements: Implementation Guidelines | Version 3.0, October 2012


Page 11

Commercial in confidence

Aidan McCann (aidan@boagmccann.com)

# Single fuel Price Increase Notification letter – Economy 7 Tariff

## PRESCRIBED TABLES, MEASUREMENTS AND TYPE SIZES



#### All text in both tables is 9/11 pt, Bold and Regular except where specified otherwise.

Price change table	Tabs at	20 mm	61 mm	92 mm 109	mm 124.5 mm	156 mm
3 mm 4.5 mm 2 mm 2 mm			Current prices u	ntil 30 Nov 2011	New prices after 01 Dec 2	2011
4 mm 1.5 mm	Electricity	Standing charge (per day)		x.xxp	x	• 0.5 pt solid rule
3.5 mm		Unit rate – Day (per kWh)		x.xxp	x	x.xxp • 0.25 pt solid rule • 0.25 pt solid rule
		Unit rate – Night (per kWh)		x.xxp	×	x.xxp 0.5 pt solid rule
4.5 mm ↓	All charges e	xclude 5% VAT, which will be adde	ed to your total bill.•			8 pt Italic
Personal projection table			157 mm -			

 10 mm ݷ		Current prices until 30 Nov 2011	New prices after 01 Dec 2011	Increase in personal projection	C:0 M:0 Y:0
4 mm 😾	Your personal projection for the year	£xxx.xx	£xxx.xx	£xxx.xx	K:20
	Your personal projection includes 'xxxx' discount	and VAT but does not includ	le 'xxxx'.		
				1	mm
	Clear zone, minimum 3 mm, all sides				

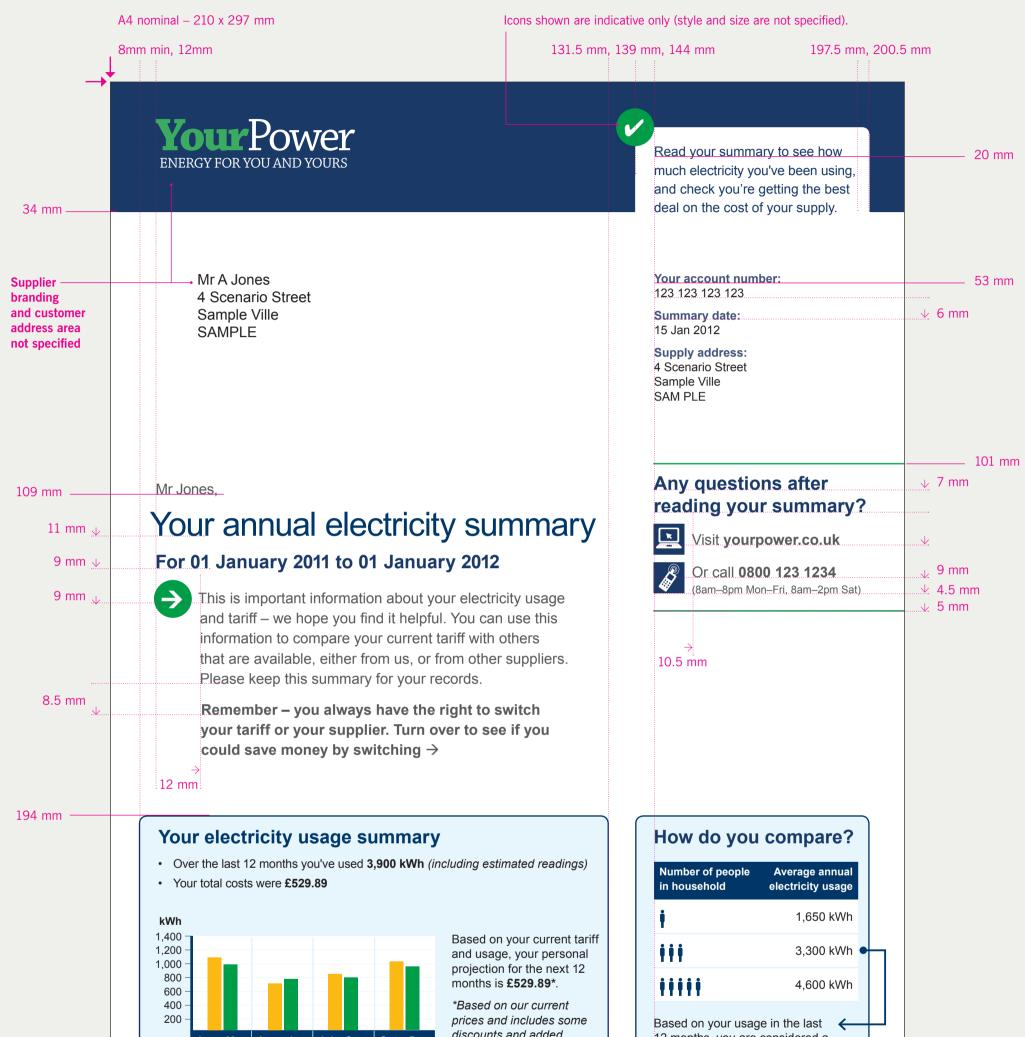
#### **BOAGMCCANN** | Ofgem Information Improvements: Implementation Guidelines | Version 3.0, October 2012

Page 12

Commercial in confidence

Aidan McCann (aidan@boagmccann.com)

# MEASUREMENTS



	Jan – Mar	Apr – Jun	Jul – Sep	Oct – Dec	charges, like VAT. If the				ths, you are considered a
2011:	£154.39	£124.68	£105.09	£145.73	price of your tariff changes				n User. This means you've ound the same amount of
2010:	£149.76	£120.94	£101.94	£141.36	or you change your tariff,				ity as an average 3-person
<u> </u>					or the amount you use, this forecast will change too.			family i	n Great Britain.
See pag	e 15 for det		fication. The		e graph is not prescribed, nmended as best practice.	⇒ 8 mn	n		<b>Compare' module (</b> 62 x 86.5 mm) ee page 15 for detailed specification

**BOAGMCCANN** Ofgem Information Improvements: Implementation Guidelines Version 3.0, October 2012

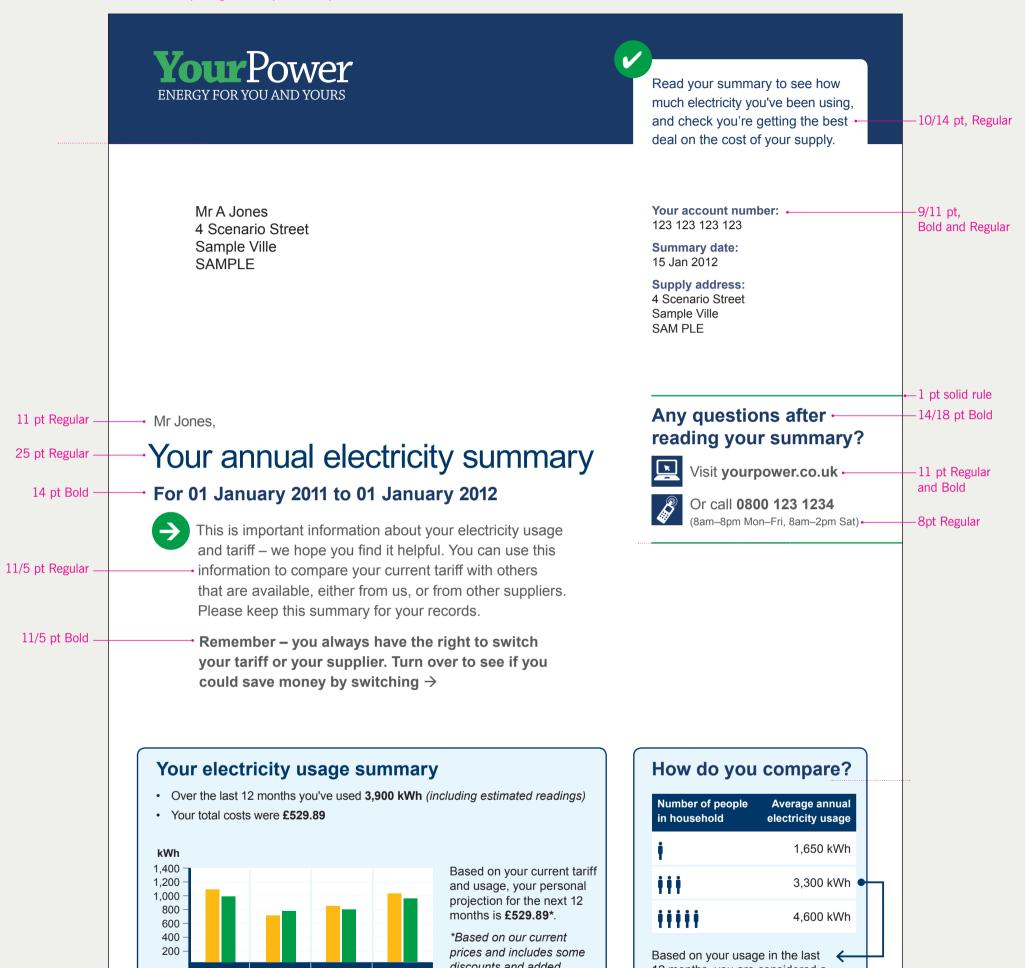
Page 13

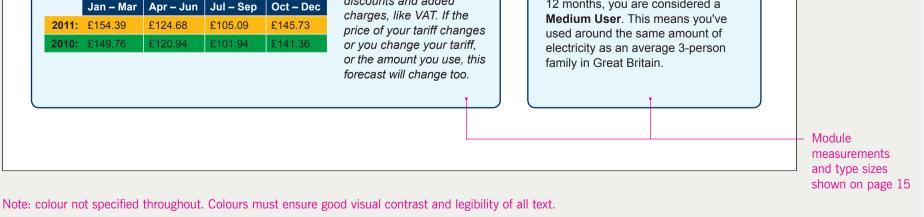
Commercial in confidence

Aidan McCann (aidan@boagmccann.com)

## TYPE SIZES

All text is 9/11 pt Regular except where specified otherwise.





#### **BOAGMCCANN** Ofgem Information Improvements: Implementation Guidelines Version 3.0, October 2012

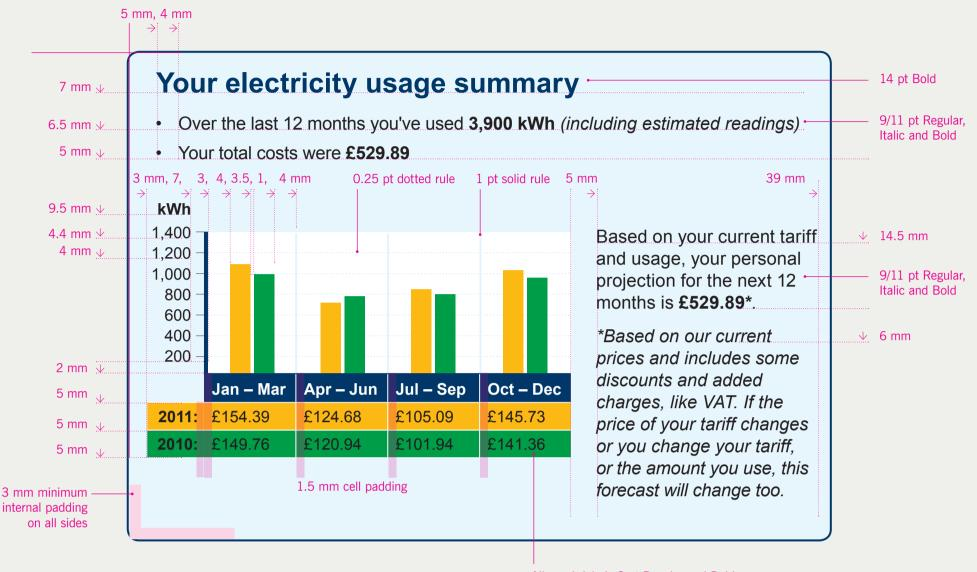
Page 14

Commercial in confidence

Aidan McCann (aidan@boagmccann.com)

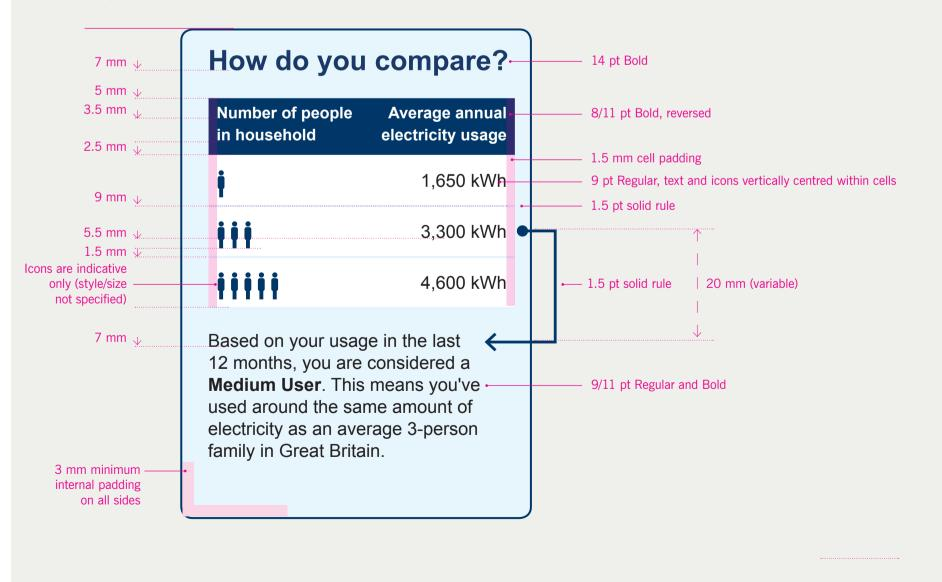
# MEASUREMENTS AND TYPE SIZES

'Graph' module (150% scale) The format of the graph is not prescribed, however the level of information displayed here is recommended as best practice.



All graph labels 8 pt Regular and Bold. Centred vertically and decimal aligned.

'Compare' module (150% scale)



#### **BOAGMCCANN** Ofgem Information Improvements: Implementation Guidelines Version 3.0, October 2012

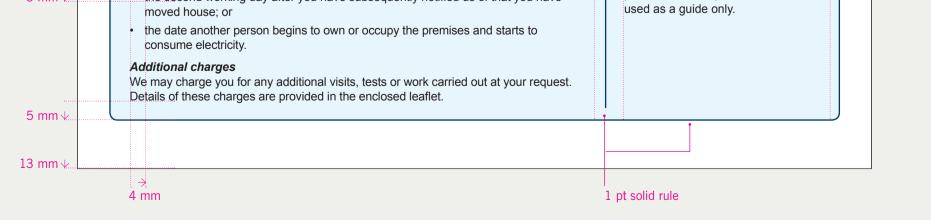
Page 15

Commercial in confidence

Aidan McCann (aidan@boagmccann.com)

# MEASUREMENTS

	9 mm	14 mm 80	0 mm 130	6.5, 139.5	, 145 mm 200,	201, 21	.0 mm
<b></b>							
10 mm							
7 mm ↓		Could you save money on y	our electricity?		Need independent advice	]	7 mm
6.5 mm <sub>↓</sub>		Based on your current payment method, consultariff for you now is our 'Clear and Simple' tariff, per year, If you switch to it, you could save £79.	with a personal projection of £450.00	)	about switching your tariff or supplier?		
5.5 mm 🐙		Our cheapest overall tariff is 'Online Saver', with If you switch to it you could save £104.89 per ye	h a personal projection of £425.00.		You can get advice on switching suppliers from <b>Consumer Direct</b> :		
		to pay by Direct Debit and manage your accour Please note that switching tariffs may involve ch	nt online.		consumerdirect.gov.uk		7 mm 7 mm
		and conditions. Call us or visit our website for details.			08454 04 05 06		<u>v</u> 7 mm v 7.5 mm
10.5 mm <sub>\/</sub>		Why are we sending you thi	s?		Code for online switching sites to ensure consumers receive accurate, detailed and unbiased price comparisons.		¥.
		As your energy supplier, we are required to giv usage and your right to switch.	ve you this information about your		consumerfocus.org.uk		
12 mm 🐙					08454 12 34 56		<ul> <li>Icons shown are indicative only (style and size</li> </ul>
7 mm 🖳					7 mm		are not specified
7 mm <sub>↓</sub> 3.5 mm <sub>↓</sub>		About your electricity tariff			Jargon explained		
4 mm 🐙		Tariff name	Standard Electricity		kWh (kilowatt hour) – one kilowatt of		6.5 mm
		Tariff type	Standard		power being used for one hour. It's the same as a 40-watt light bulb being left		
1.5 mm		Payment method	Cash/Cheque		on for 25 hours. Also known as a 'unit'		
		Tariff ends on	No end date		of energy.		
		Tariff length	Ongoing		Personal projection – this is based		🝌 6.5 mm
1.5 mm cell —		<ul> <li>Price guaranteed until</li> </ul>	Does not apply		on your actual consumption and is a		
padding		Exit fees (if you cancel this tariff before the end date)	Does not apply		projection of your future yearly charge. You could compare the personal projection for your current tariff with		
		Discounts and additional charges	£x.xx		a personal projection given to you		
0.25 pt colid rule		Additional products or services	Loyalty points		for an alternative tariff by your current		
0.25 pt solid rule —		Personal projection (based on your actual consumption)	£529.89 per year		supplier, an alternative supplier or a switching site.		
4.5 mm 🐙		Tariff Comparison Rate (TCR) You are a Medium User – use the medium	14.22p per kWh		Switch – to change from the current supplier to a different supplier, or to		
2 mm		user figures when comparing tariffs.			change from the current tariff to a different tariff with the same supplier.		
10.5 mm 🚛		Key contractual terms			<b>Tariff</b> – the package of charges and conditions that a supplier offers you		
6.5 mm √		<b>Cancellation fees and arrangements for end</b> You may end your contract at any time without to but you must give us 28 days' notice, provide a	being charged a cancellation fee,		for providing electricity. <b>Tariff Comparison Rate (TCR)</b> – TCR is a figure that can be used to		
7.5 mm √		Other terms			compare the price of the tariff you are on against alternative tariffs from your		
5 mm ↓ 4 mm ↓		<b>Discounts</b> Your tariff includes our [x] discount of [x]. This d	iscount will continue to apply if you		own or other suppliers. The TCR is calculated as the estimated yearly bill, divided by the amount of energy used		
		continue to meet the following conditions [x]. If we will notify you in advance and inform you of	we decide to withdraw this discount		divided by the amount of energy used each year by a typical low, medium or high user of electricity. The TCR		
		<i>Moving house</i> If you move house you must give us at least 2 c to be liable for the supply until the earlier of:	days' advance notice or you will contir	nue	takes account of any standing charge and the unit rates(s) that make up the tariff. The TCR is not based on your		
5 mm 🐙		<ul> <li>the second working day after you have subset</li> </ul>	equently notified us of that you have		personal consumption and should be		



Note: colour not specified throughout. Colours must ensure good visual contrast and legibility of all text.

#### **BOAGMCCANN** Ofgem Information Improvements: Implementation Guidelines Version 3.0, October 2012

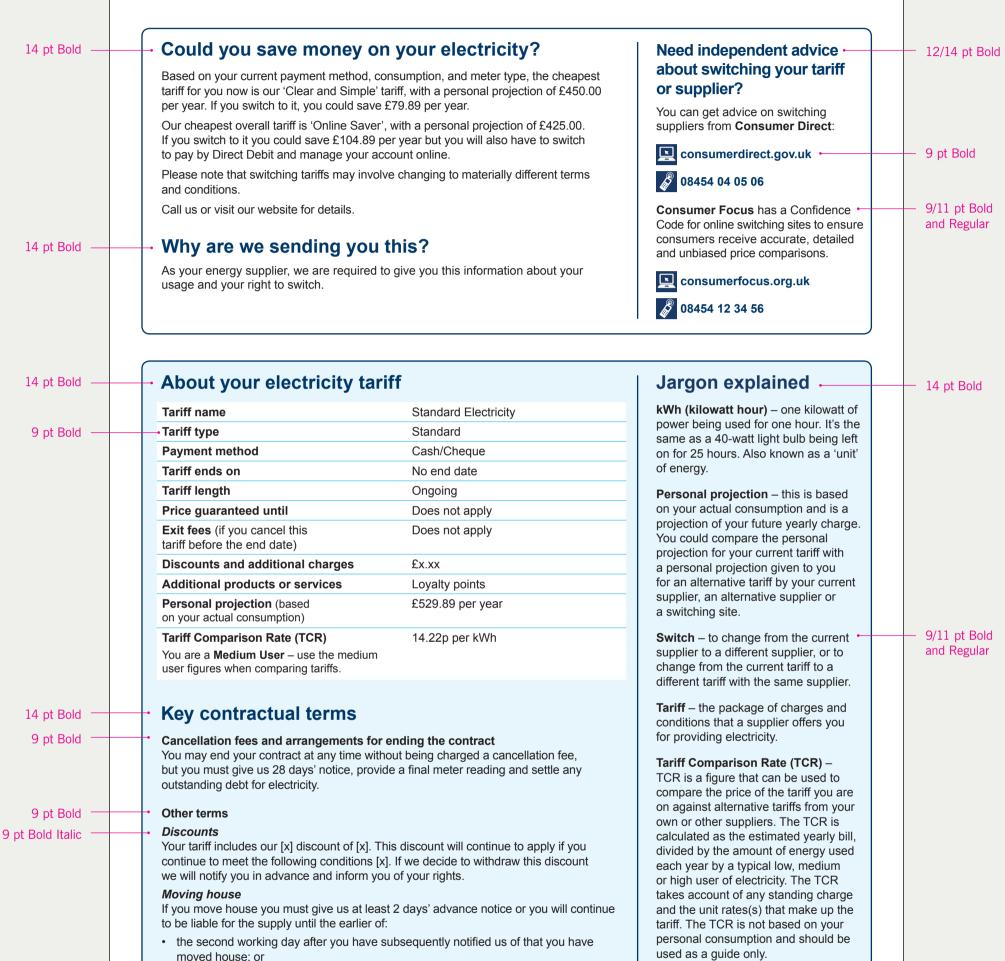
Page 16

Commercial in confidence

Aidan McCann (aidan@boagmccann.com)

## TYPE SIZES

All text is 9/11 pt Regular except where specified otherwise.



- moved house; or
- the date another person begins to own or occupy the premises and starts to consume electricity.

#### Additional charges

We may charge you for any additional visits, tests or work carried out at your request. Details of these charges are provided in the enclosed leaflet.

#### **Ofgem Information Improvements: Implementation Guidelines** | Version 3.0, October 2012 BOAGMCCANN

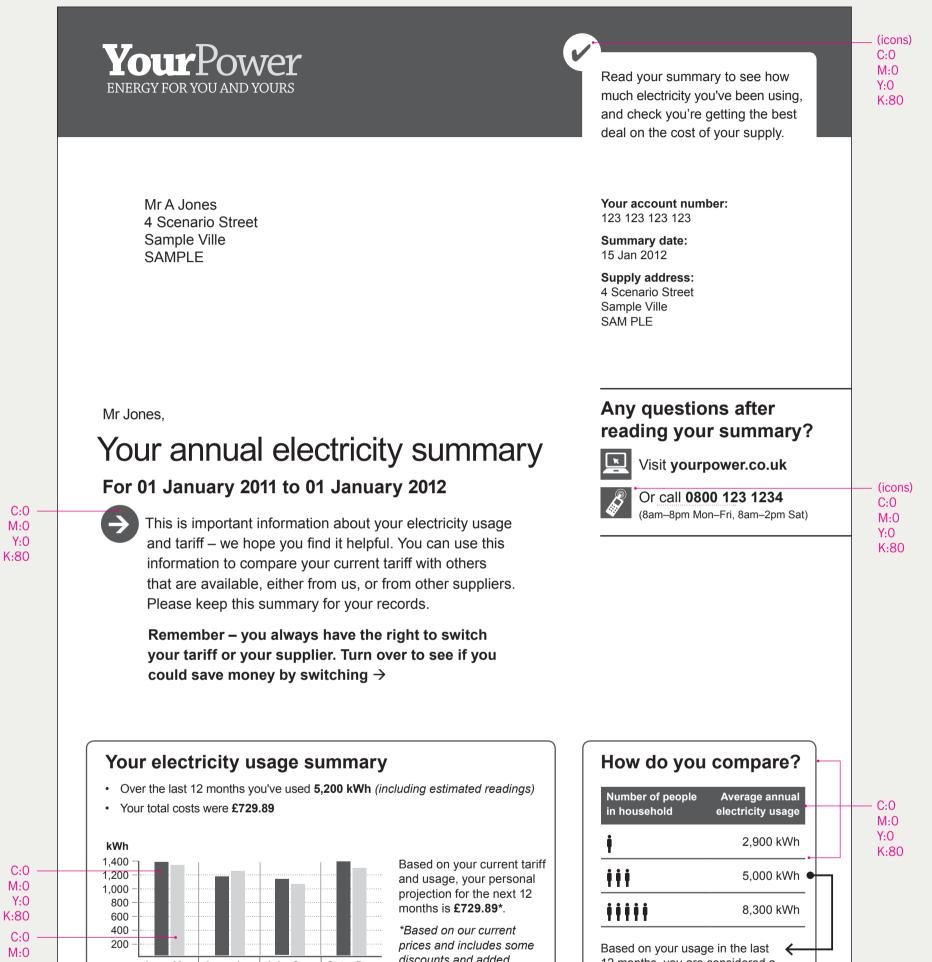
Page 17

Commercial in confidence

Aidan McCann (aidan@boagmccann.com)

## TINT VALUES

All solid black except tints as indicated here.



Y:0 K:20

		Jan – Mar	Apr – Jun	Jul – Sep	Oct – Dec
	2011:	£242.47	£142.47	£122.47	£222.47
3	2010:	£232.47	£152.47	£112.47	£212.47

charges, like VAT. If the price of your tariff changes or you change your tariff, or the amount you use, this forecast will change too. 12 months, you are considered a **Medium User**. This means you've used around the same amount of electricity as an average 3-person family in Great Britain.

#### **BOAGMCCANN** | Ofgem Information Improvements: Implementation Guidelines | Version 3.0, October 2012

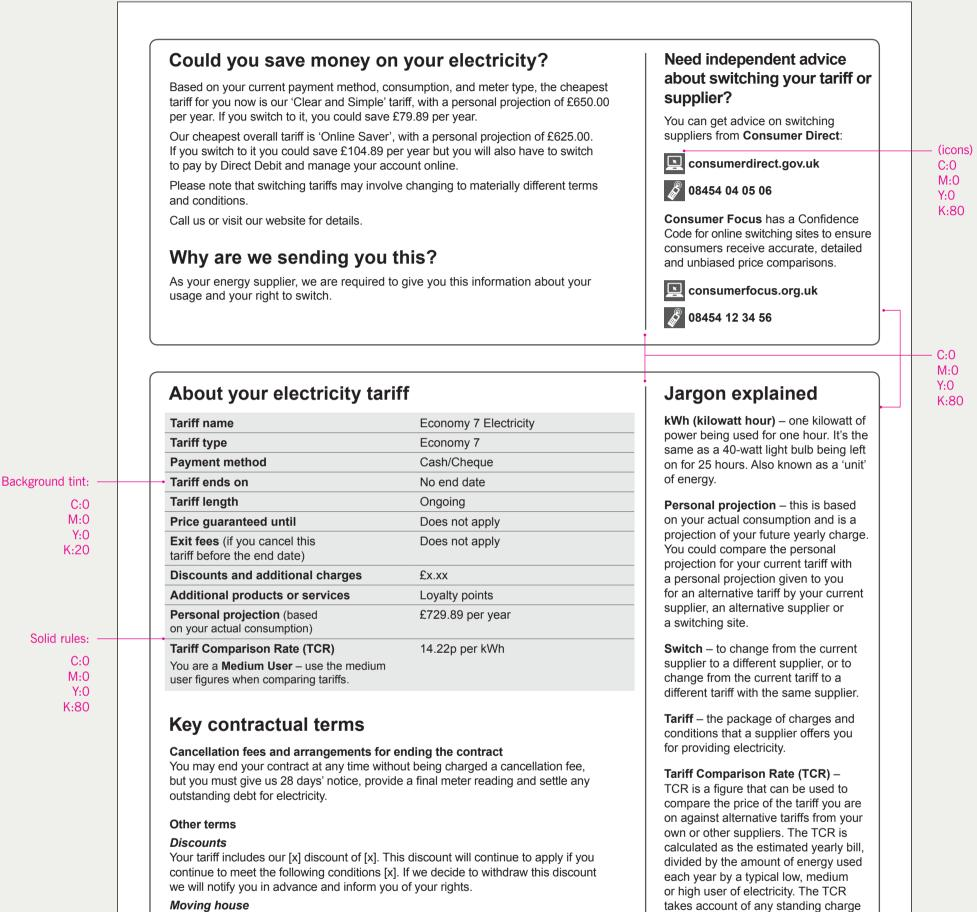
Page 18

Commercial in confidence

Aidan McCann (aidan@boagmccann.com)

### TINT VALUES

All solid black except tints as indicated here.



If you move house you must give us at least 2 days' advance notice or you will continue to be liable for the supply until the earlier of:

the second working day after you have subsequently notified us of that you have

- moved house; or
- the date another person begins to own or occupy the premises and starts to consume electricity.

#### Additional charges

We may charge you for any additional visits, tests or work carried out at your request. Details of these charges are provided in the enclosed leaflet.

#### **BOAGMCCANN** Ofgem Information Improvements: Implementation Guidelines Version 3.0, October 2012

Page 19

and the unit rates(s) that make up the

tariff. The TCR is not based on your personal consumption and should be

used as a guide only.

Commercial in confidence

Aidan McCann (aidan@boagmccann.com)